Applied Statistics Central Limit Theorem





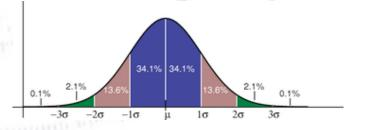


hali Mar Sulp - 1823





Troels C. Petersen (NBI)



"Statistics is merely a quantisation of common sense"

Law of large numbers

LAW OF LARGE NUMBERS IN AVERAGE OF DIE ROLLS

Outcome ╉┼┼┼╫**╴╂┼┼╶┼╶╂╌╢┼┼╴╢╴╂╂╶┼┼┼╶┼┼╁╴╫┼┼┼╂╶┼╴┼╂╶┼╫┼┼┼**╴┼╴╶┼┇╶┼╢┼╢╴┼╽╏╢┼┼╽╝╴╢╎┼ <u>╶</u>┼┼┽╶╎║╸╎╿╴┽╴╋╶╋┼╋┼╶┽┼╫┽╫╴┽╴┽╋┼╴╶╋┼┼╸╋╴┽╋╶╴┽┼╢┽╴┼╫╫╴╋╎┼╋┼╶╢╎┼╋┼╶╢╎┼╋┼ ┼┼╫┼┼╂┽┼╂╫╟┼╴╋╫╶╫╫╫╂┼┼┼┼╴╫╂╶┼╋╶┼╫╟╋┼┼┼┼┼┼┼┼┼┼┼┼┼┼┼┼┼┼┼┼ ╋╶╫╫╫╂╂┼╶╫╋┽╶╫╫╋┼┼╂╴╶┼╫╂╶╫╴╫╴ Boll



Adding random numbers

If each of you chose a random number from your own favorit distribution*, and we added all these numbers, repeating this many times...

What would you expect?

* OK - to be nice to me, you agree to have similar RMSs in these distributions! 3

Adding random numbers

If each of you chose a random number from your own for out distribution and we tailed all these numbers, eptending this many times...

* OK - to be nice to me, you agree to have similar RMSs in these distributions!

Adding random numbers If each of you chose a random number from your own favout distribution and we added all these numbers, epseuting this many times...

Central Limit Theorem:

The sum of N *independent* continuous random variables x_i with means μ_i and variances σ_i^2 becomes a Gaussian random variable with mean $\mu = \Sigma_i \mu_i$ and variance $\sigma^2 = \Sigma_i \sigma_i^2$ in the limit that N approaches infinity.

Central Limit Theorem

Central Limit Theorem:


The sum of N *independent* continuous random variables x_i with means μ_i and variances σ_i^2 becomes a Gaussian random variable with mean $\mu = \Sigma_i \mu_i$ and variance $\sigma^2 = \Sigma_i \sigma_i^2$ in the limit that N approaches infinity.

The Central Limit Theorem holds under fairly general conditions, which means that the Gaussian distribution takes a central role in statistics...

The Gaussian is "the unit" of distributions!

Since measurements are often affected by many small effects, uncertainties tend to be Gaussian (until otherwise proven!).

Statistical rules often require Gaussian uncertainties, and so **the central limit theorem is your new good friend.**



Central Limit Theorem

Central Limit Theorem:

The sum of N *independent* continuous random variables x_i with means μ_i and variances σ_i^2 becomes a Gaussian random variable with mean $\mu = \Sigma_i \mu_i$ and variance $\sigma^2 = \Sigma_i \sigma_i^2$ in the limit that N approaches infinity.

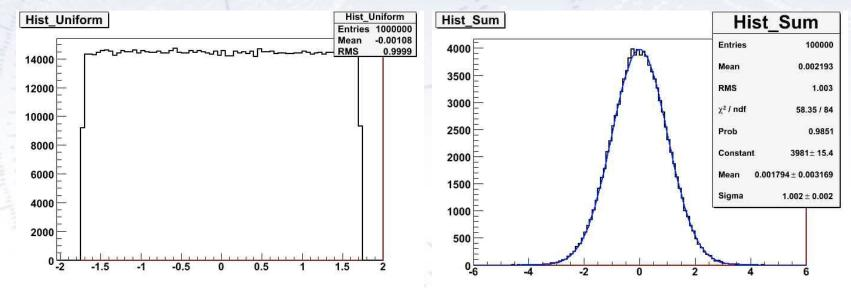
"The epistemological value of probability theory is based on the fact that chance phenomena, considered collectively and on a grand scale, create non-random regularity."

[Andrey Kolmogorov, Soviet mathematician, 1954]

"Nowadays, the central limit theorem is considered to be the unofficial sovereign of probability theory."

[Henk Tijms, Dutch mathematician 2004]

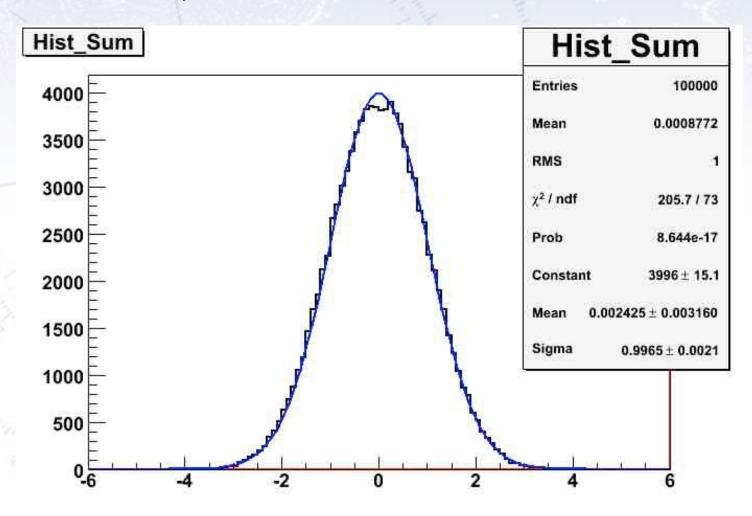
Take the sum of 100 uniform numbers! Repeat 100000 times to see what distribution the sum has...



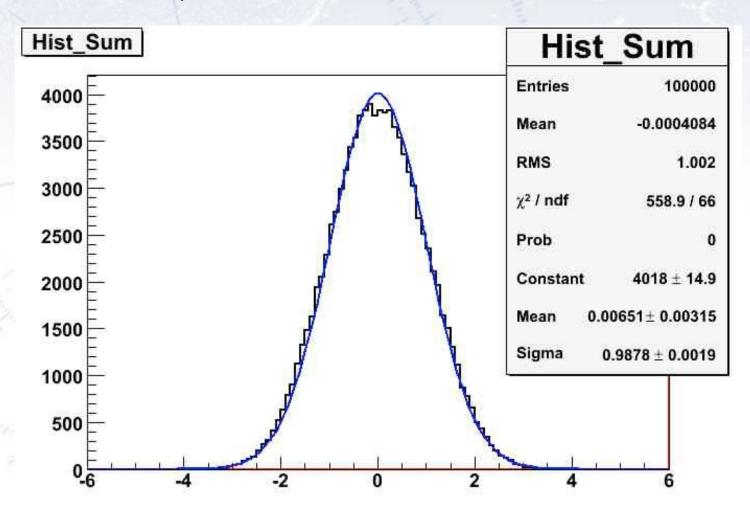
The result is a bell shaped curve, a so-called **normal** or **Gaussian** distribution.

It turns out, that this is very general!!!

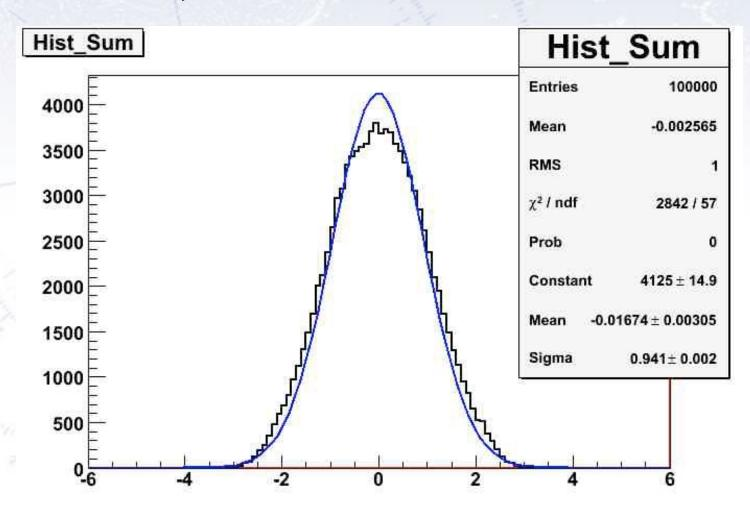
Now take the sum of just 10 uniform numbers!



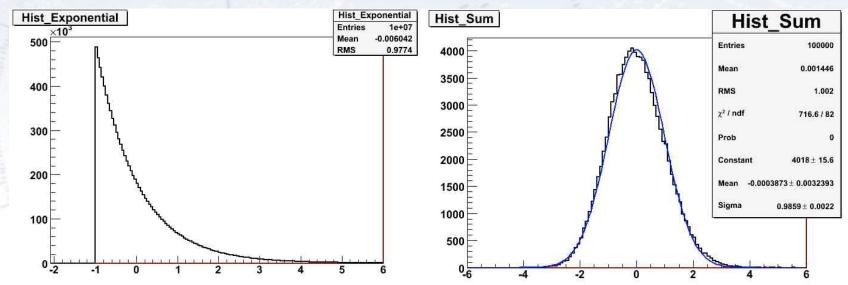
Now take the sum of just 5 uniform numbers!



Now take the sum of just 3 uniform numbers!



This time we will try with a much more "**nasty**" function. Take the sum of 100 *exponential* numbers! Repeat 100000 times to see the sum's distribution...



Even with such a non-Gaussian skewed distribution, the sum quickly becomes

Gaussian!!!

It turns out, that this fact saves us from much trouble: Makes statistics "easy"!

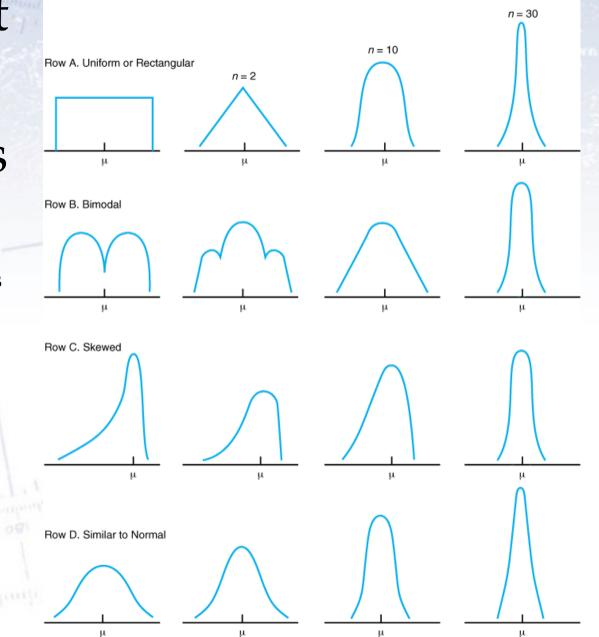
Distribution in the Population

Sampling Distribution of the Mean, \bar{X}

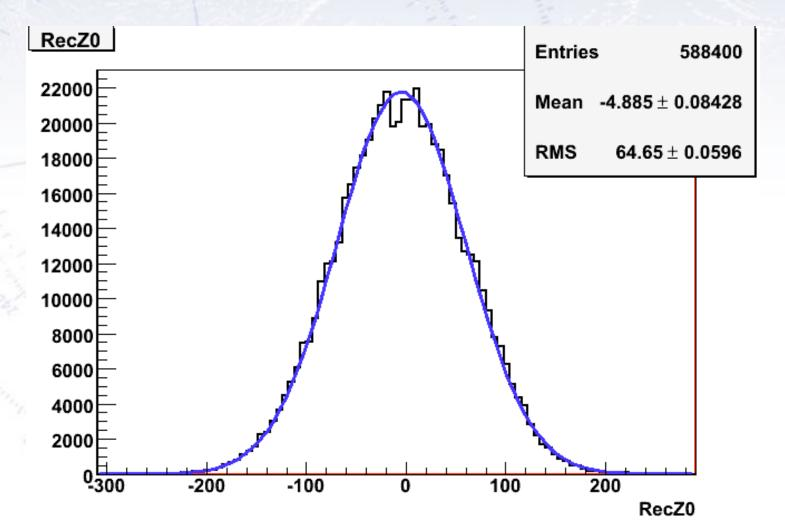
13

Central Limit Theorem for general PDFs

It doesn't matter what shape the input PDF has, as long as it has finite mean and width (which all numbers from the real world has!)

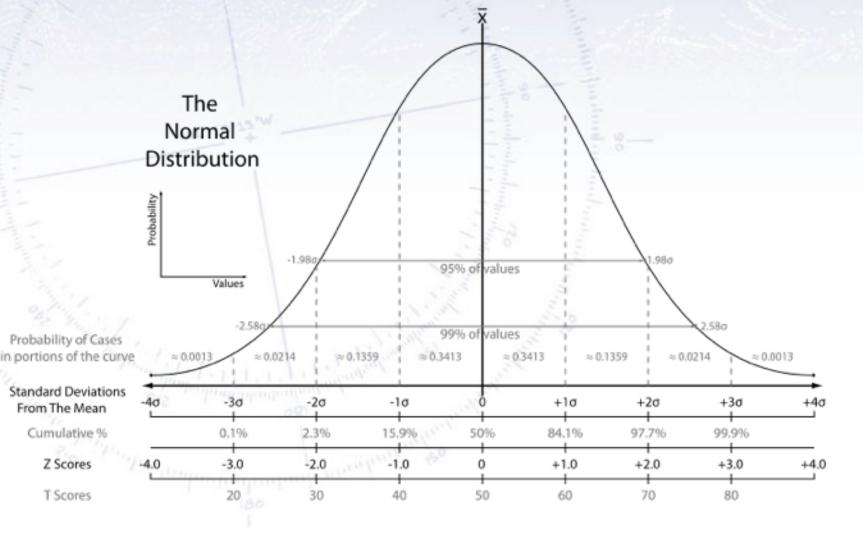


Looking at z-coordinate of tracks at vertex from proton collisions in CERNs LHC accelerator by the ATLAS detector, this is what you get:



The Gaussian distribution

Almost every field of science have their own terms for features of the Gaussian, also known as the "normal" distribution.



The Gaussian distribution

It is useful to know just a few of the most common Gaussian integrals:

2.1%

2σ

 -1σ

0.1%

-3σ

4

0.3

0.2

0.1

0.0

	1		
a few of the	Range	Inside	Outside
integrals:	$\pm 1\sigma$	68 %	32~%
	$\pm 2\sigma$	95 %	5~%
	$\pm 3\sigma$	99.7 %	0.3~%
	$\pm 5\sigma$	99.99995~%	0.00005~%
34. 13.6%	.1% 34.19	2.1	[%] 0.1%

1σ

μ

2σ

3σ

Summary

The Central Limit Theorem

... is your good friend because it...

ensures that uncertainties tend to be Gaussian

...which are the easiest to work with!

